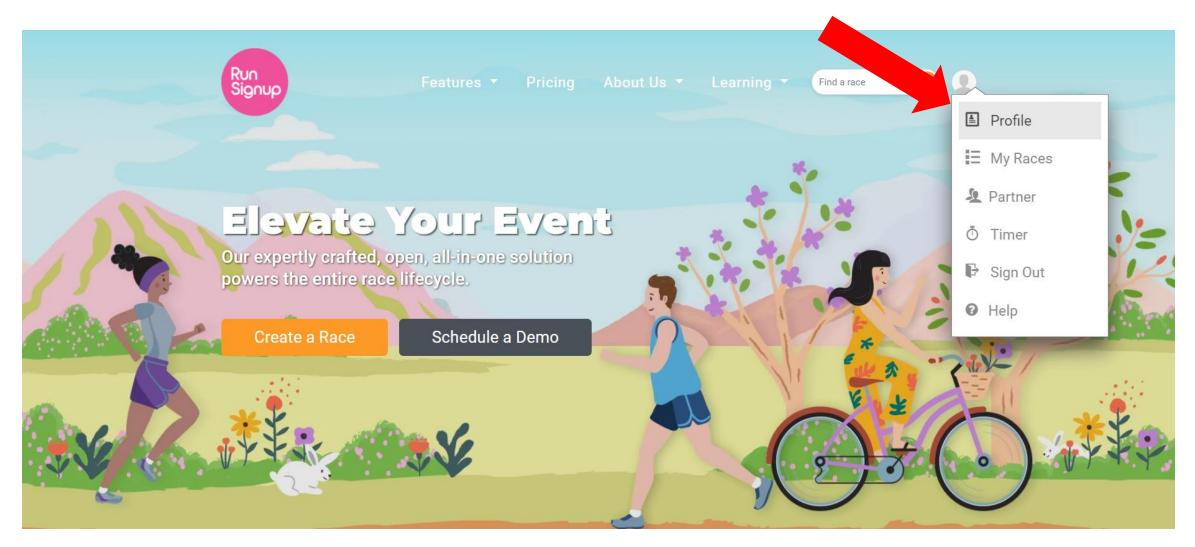
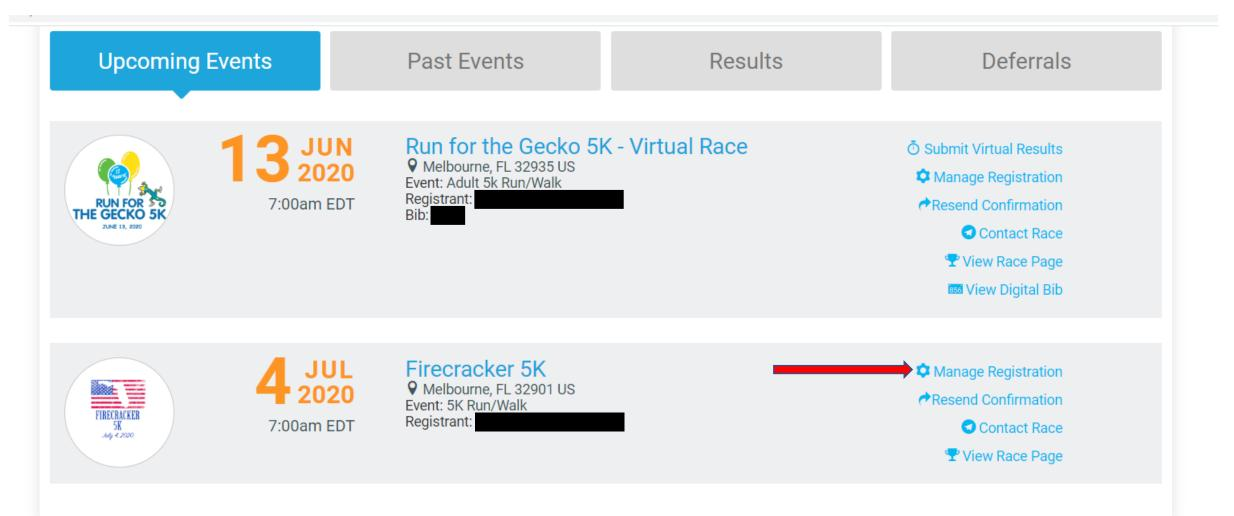
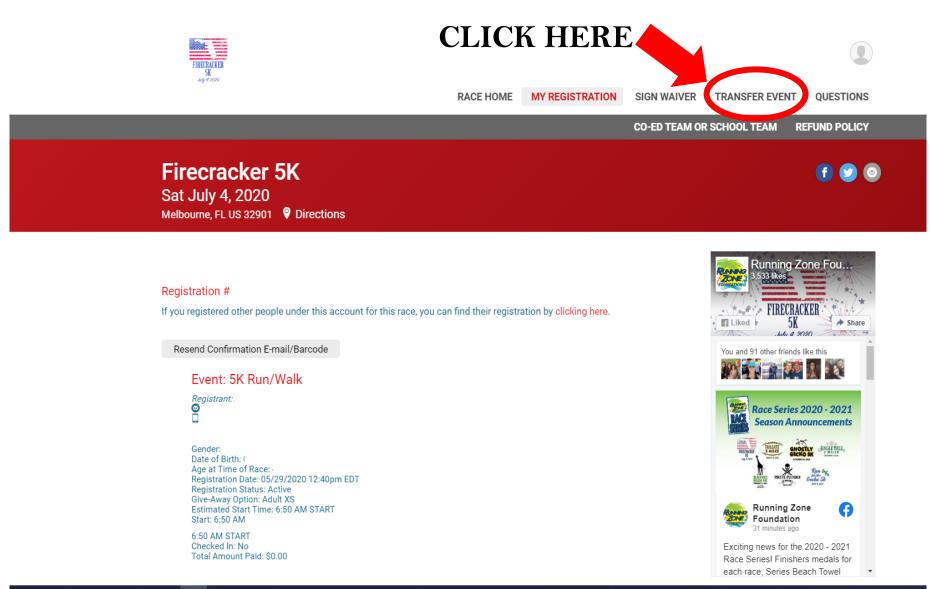
- 1) Log into your RunSignUp Account
- 2) Click on the Profile icon and select Profile drop down



- 3) Go to Upcoming Races
- 4) Find your race and select Manage Registration

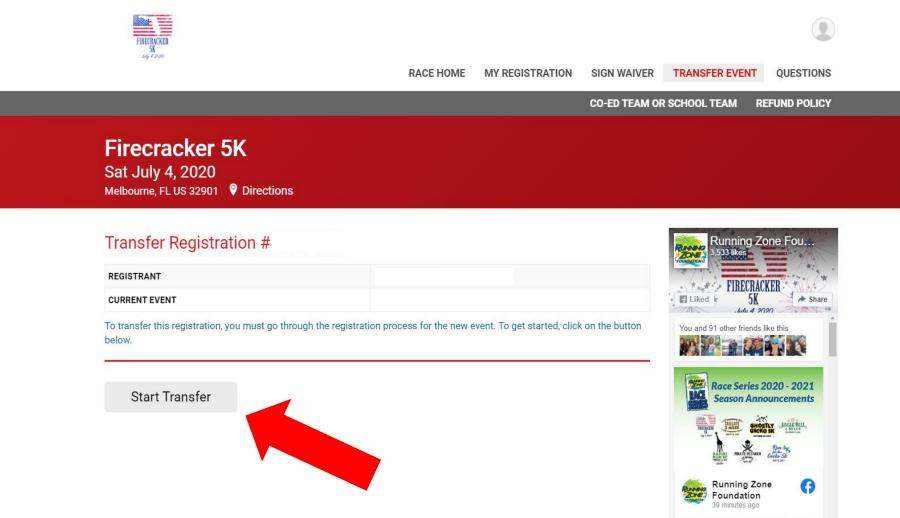


5) Select the Transfer Event Menu Tab



- P O 詳 Ce 📜 🏦 🧔 🔣 😇 🜌 🚇 💶 🔩 🦲

5) Initiate Transfer by hitting the Start Transfer Button



Exciting nouse for the 2020 2021

- 6) Select Virtual 5K and hit continue
- 7) Complete the remaining transfer registration steps
- 8) There is no fee associated with transferring to the virtual event or going back to the in-person event
- 9) If you see a charge, please email: <u>events@runningzone.com</u>.

FROM DA	Register For Firecracker 5K Back to Melbourne, FL 32901	Race Website 🗙
	Registrant #1	
	Ĩ	
	Date of Birth: Phone: Gender	
	Choose Your Event(s) *	
	(Select an Event) (Select an Event) 5K Run/Walk VIRTUAL 5K You win be created up to 30.00 to cover me event cost because this is an event transfer.	

Continue

This is an event transfer registration. You can only register one participant.